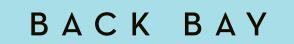


THE CLARENDON

۲



1 BEDROOM

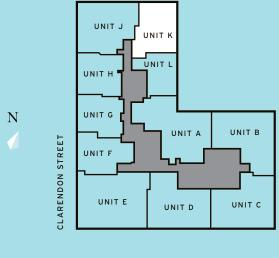
1 FULL BATH

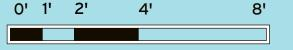
850 SQUARE FEET 78.96 SQUARE METERS

Entry Foyer Living Room Corner Dining Area Windowed pass-through Kitchen with pantry Washer/Dryer



STUART STREET





This floor plan was created by the architect for The Clarendon. All dimensions are approximate and subject to normal construction variances and tolerances. Plans and dimensions may contain minor variations from floor to floor.

۲